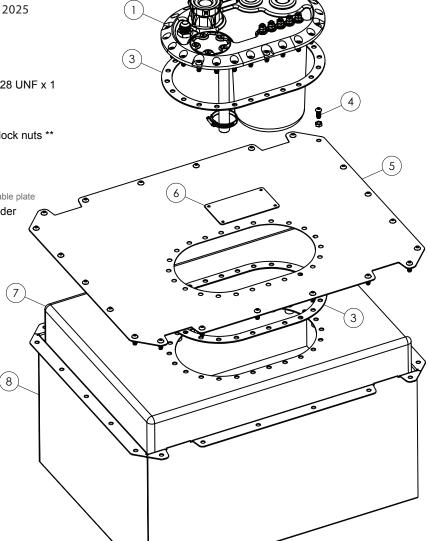
# LightCell fuel cells

Part # Depending on size and CFC version, more information on page 2

### Assembly Instructions | © Nuke Performance AB 2025

For more information visit: www.nukeperformance.com

- 1 CFC Unit version depending on SKU \* Part # 150-05-203 / 150-05-204
- 2 24 x stainless steel bolts and nylon washers, 1/4-28 UNF x 1 Part # 150-10-118
- Viton gasket for 24 bolt pattern fuel cells Part # 150-05-301
- 16-22 x K6S M6x10 stainless steel bolts and M6 lock nuts \*\* Part # 150-05-300 / Thread size : 1/4-28 UNF x 1
- Powder coated aluminum top lid
- FIA homologation badge inspection window Homologation information located on bladder beneeth removable plate
- Foam baffled, double coated urethane fabric bladder Five year warranty and five year homologation
- 8 Powder coated aluminum bottom container
  - \* 150-07-061 is delivered with Low profile CFC Unit 150-07-161 is delivered with CFC Unit for brushless fuel pumps
  - \*\* Depending on fuel cell size



## Nuke Performance LightCell fuel cell specifications

For more information about specifications, visit our product page on our website. Nuke Performance : www.nukeperformance.com

Fuel capacity	25, 35, 45, 55 liter (≈ 7, 9, 12, 15 gallons)
Fuel compatibility	Gasoline, Methanol, Ethanol, E85, E100
For motorsports use	YES

Homologation YES FIA/FT3 APPROVED Internal baffling Container Internal bladder Fill plate thread pattern YES, full foam baffling Powder coated aluminum

Ultra durable double coated urethane fabric 6x10", 1/4-28 UNF, 24 bolt pattern

### Nuke Performance CFC Unit - High Profile / Brushless specifications

For more information about specifications, visit our product page on our website. Part numbers shown as: HP=High Profile CFC Unit / B=Brushless CFC Unit

Included CFC Unit Part #	HP:150-05-203 / B:150-05-204
Mounting bolt pattern	6x10" 24-bolt pattern
Lift pump connectors	6mm x 2 (max 125 ampere / each)
H.P pump connectors	6mm x 3 (max 125 ampere / each) *
Length	295mm (13.74")
Width	194mm (9.88")
Weight	HP:2254g (4.96lb) / B:2290g (5.05lb)
Fits # of lift fuel pumps	1 x in-tank fuel pump

Fits # H.P fuel pump Fuel compatibility Internal surge tank volume Outlet port, thread Return port, thread Vent valve, thread Vent valve fitting included For motorsports use

1 or 2 x in-tank fuel pumps Gasoline, Methanol, Ethanol, E85, E100 Approximately 2.0 liter (0.53 gallons) AN-10 ORB female thread AN-8 ORB female thread AN-8 (3/4 UNF) female thread AN-8 (3/4 UNF) to AN-6 Male

Depending on the selected CFC Unit version. For the brushless version, it uses a 6-pin bulkhead connector for the high-pressure fuel pumps.







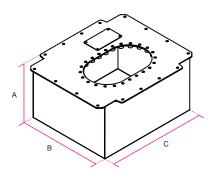


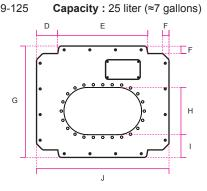
### Nuke Performance LightCell fuel cell measurements

For more information about specifications, visit our product page on our website.

### LightCell 25 liter fuel cell

Part #: 1500-09-501 HP:150-09-025 / B:150-09-125



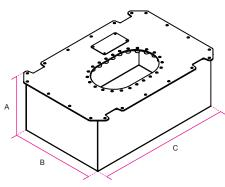


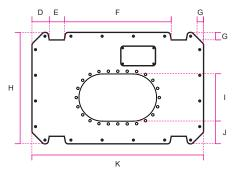
### Measurements:

Α	210mm (8.27")
	,
В	335mm (13.19")
С	395mm (15.55")
D	70mm (2.76")
E	305mm (12.01")
F	25mm (0.98")
G	385mm (15.16")
Н	159mm (6.26")
1	77mm (3.03")
J	445mm (17.52")
Weight	5420g (11.95lb) *

\* without CFC Unit

**LightCell 35 liter fuel cell Part #**: 1500-09-502 HP:150-09-035 / B:150-09-135





Capacity: 35 liter (≈9 gallons)

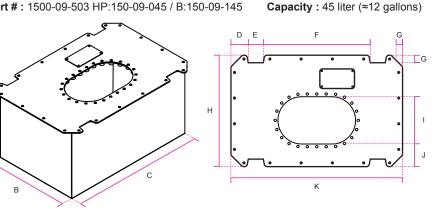
### Measurements:

Α	210mm (8.27")
В	335mm (13.19")
С	526mm (20.71")
D	59mm (2.32")
E	50mm (1.97")
F	358mm (14.09")
G	25mm (0.98")
Н	385mm (15.16")
1	159mm (6.26")
J	77mm (3.03")
K	576mm (22.68")
Weight	6750g (14.88lb) *
_	- · · · · · · · · · · · · · · · · · · ·

\* without CFC Unit

### LightCell 45 liter fuel cell

Part #: 1500-09-503 HP:150-09-045 / B:150-09-145



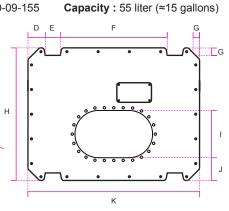
### Measurements:

Α	270mm (10.63")
В	335mm (13.19")
С	526mm (20.71")
D	59mm (2.32")
E	50mm (1.97")
F	358mm (14.09")
G	25mm (0.98")
Н	455 (17.91")
I	159mm (6.26")
J	77mm (3.03")
K	576mm (22.68")
Weight	7450g (16.42lb) *

\* without CFC Unit

# LightCell 55 liter fuel cell

Part #: 1500-09-504 HP:150-09-055 / B:150-09-155



# Measurements:

270mm (10.63")	
405mm (15.94")	
526mm (20.71")	
59mm (2.32")	
50mm (1.97")	
358mm (14.09")	
25mm (0.98")	
385mm (15.16")	
159mm (6.26")	
77mm (3.03")	
576mm (22.68")	
8320g (18.34lb)	
	405mm (15.94") 526mm (20.71") 59mm (2.32") 50mm (1.97") 358mm (14.09") 25mm (0.98") 385mm (15.16") 159mm (6.26") 77mm (3.03") 576mm (22.68")

\* without CFC Unit



